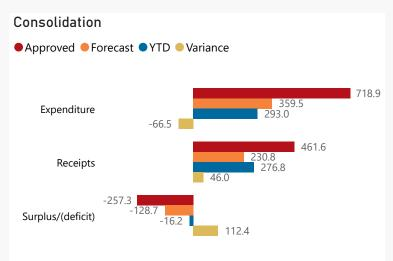
## Overview - Public Entities Quarterly Reporting

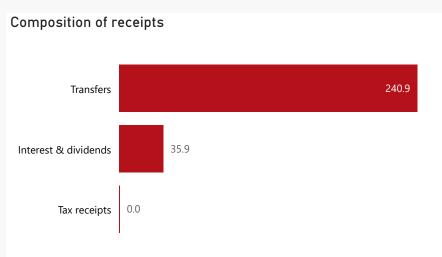
Approved receipts Approved spending 718.9 40.8%

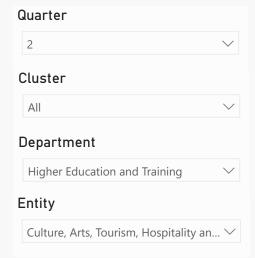
Surplus/(deficit)
-257.3

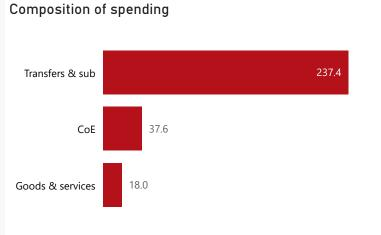


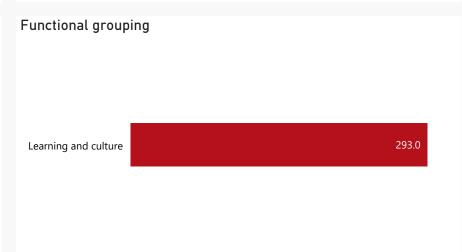















## **Public Entities Receipts**

Approved sales of G&S
(Blank) (Blank)

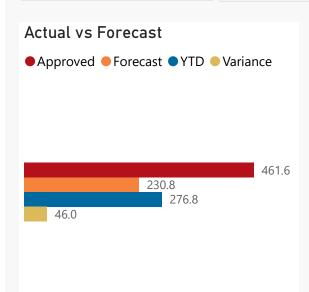
Approved transfers

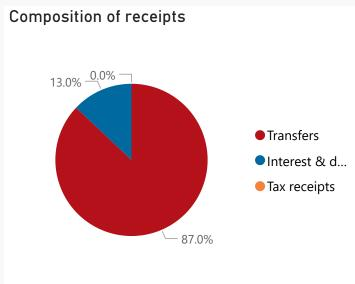
433.5

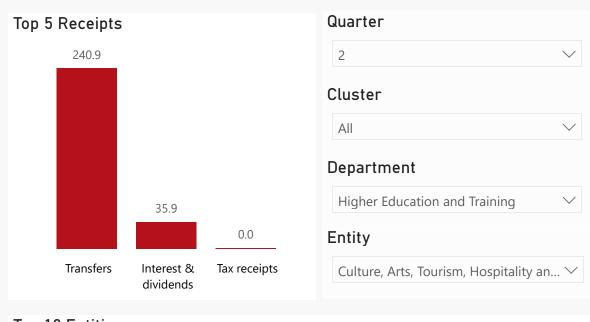
55.6%

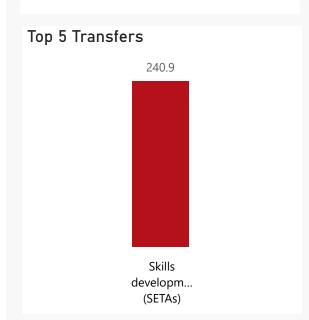


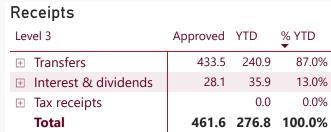














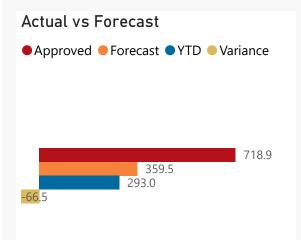
## **Public Entities Spending**

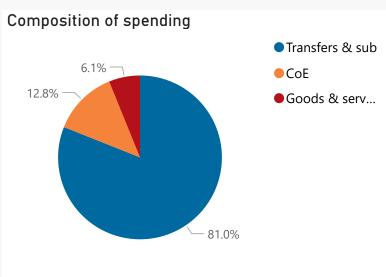
Approved CoE 55.2 68.1%

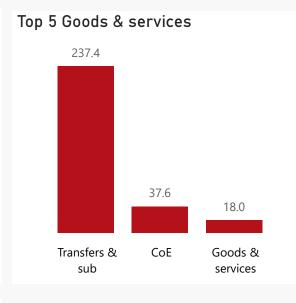
Approved G&S 40.5 44.5% Approved transfers 923.2 60.0%

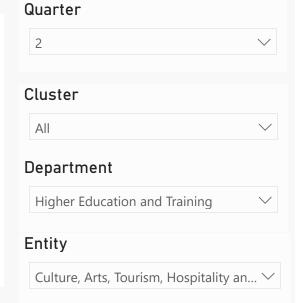
R billion
R million
R thousand











Capital assets

Spending			
Level 3	Approved	YTD	% YTD ▼
	623.3	237.4	81.0%
⊕ CoE	55.2	37.6	12.8%
⊞ Goods & services	40.5	18.0	6.1%
Total	718.9	293.0	100.0%

Top 10 Entities

Culture, Arts, Tourism, Hospitality and ...